# *Master of Arts in Counseling*
# *2022-2023 Vital Statistics*

*(as of 12/1/23)*

**Enrollment/Graduation/Completion data**

| Clinical Mental Health Counseling (CMHC) concentration | | | | | | School Counseling (SC) concentration | | | | |
|---|---|---|---|---|---|---|---|---|---|---|
| New students enrolled | Number students graduated | Average years to Complete[a] | 5-yr rate of Comp.[b] | Total enrolled currently[c] | **Academic Year** | New students enrolled | Number students graduated | Average years to Complete[a] | 5-yr rate of Comp.[b] | Total enrolled currently[c] |
| 8 | 4 | 3.2 | 71.79[d] | 16[d] | **2020-21** | 3 | 4 | 2.8 | 94.44[d] | 8 |
| 13 | 4 | 2.5 | 64.86[d] | 23[d] | **2021-22** | 9 | 2 | 2.4 | 90.00[d] | 14 |
| 7 | 7 | 3.3 | 64.10[d] | 20 | **2022-23** | 1 | 1 | 4.0 | 87.50[d] | 12 |

[a]*based on students graduating during the academic year (students can take up to 5 years to complete the program)*
[b]*students completing/graduating versus leaving program concentration over past 5 years*
[c]*total number enrolled in program concentration at end of academic year (excludes those who graduated)*
[d]*affected significantly by COVID and change in startup for academic year to Fall instead of Summer (beginning Fall 2020)*

**Pass Rate on Credentialing Exams for 2020-2023 (SC=School Counseling, CMHC=Clinical Mental Health Counseling)**

| Oral Exam | | | School Guidance & Counseling Praxis* | | Counselor Education Comprehensive Exam (CECE) | | |
|---|---|---|---|---|---|---|---|
| Year | SC | CMHC | Year | SC | Year | SC | CMHC |
| 2022-23 | 100% | 100% | 2022-23 | 100% | 2022-23 | 100% | 100*% |
| 2021-22 | 100% | 100% | 2021-22 | 100% | 2021-22 | 100% | 100% |
| 2020-21 | 100% | 100% | 2020-21 | 100% | 2020-21 | 100% | 100% |
| | | | **or equivalent* | | **One student passed on remediation using CPCE* | | |

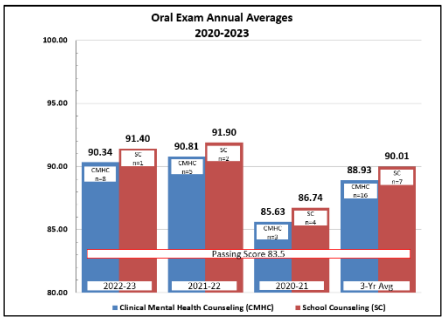





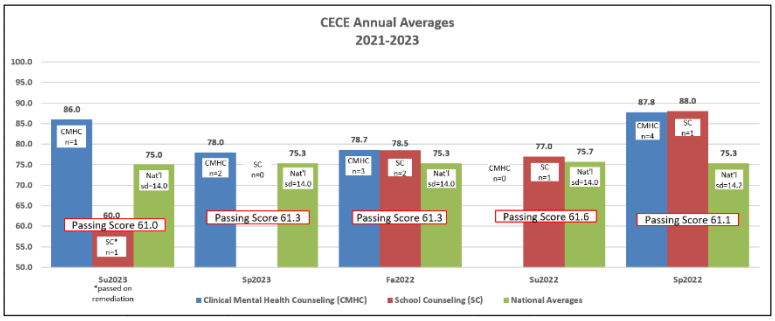


NOTE: The National Counselor Exam (NCE) is optional but encouraged. In 2021-2022, two students took the exam and both passed.

**Job Placement Rate (held or obtained jobs in counseling or related field who were actively seeking employment in the field)**

| *Year of graduation* | 2023 | 2022 | 2021 |
|---|---|---|---|
| CMHC graduates who obtained employment within 3 months after graduation | 100% | 100% | 100% |
| CMHC graduates who obtained employment within 180 days after graduation | 100% | 100% | 100% |
| SC graduates who obtained employment within 3 months after graduation | 100% | 100% | 100% |
| SC graduates who obtained employment within 180 days after graduation | 100% | 100% | 100% |